DEMO

Unit 4: Oxidation Numbers

This demo will give you a glimpse of how Viziscience helps you take a visual, step-by-step approach to learning oxidation numbers, you will learn:

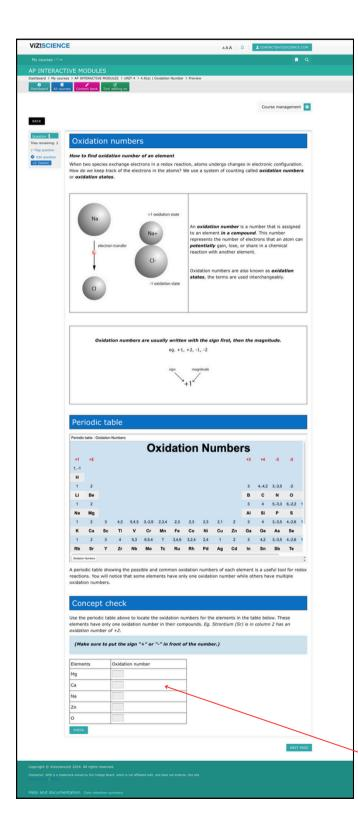
- How to assign oxidation numbers accurately
- How to recognize redox reactions easily
- How to confidently balance redox reactions using half-reactions





https://viziscience.com

Acitivity 4.9(a) Oxidation Numbers



Page 1

This page provides an easy-tounderstand introduction to oxidation numbers, a key concept for understanding redox reactions (where electrons are gained or lost).

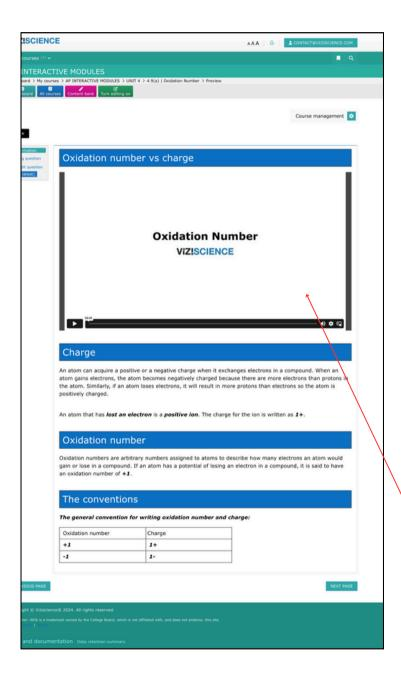
Students will learn what oxidation numbers are, how to determine them using the periodic table, and the correct convention for writing them (sign first, eg. +1 or −2).

To start, a warm-up activity helps students practice finding and writing oxidation numbers using the periodic table.

Quiz with immediate answers



Acitivity 4.9(a) Oxidation Numbers



Page 2

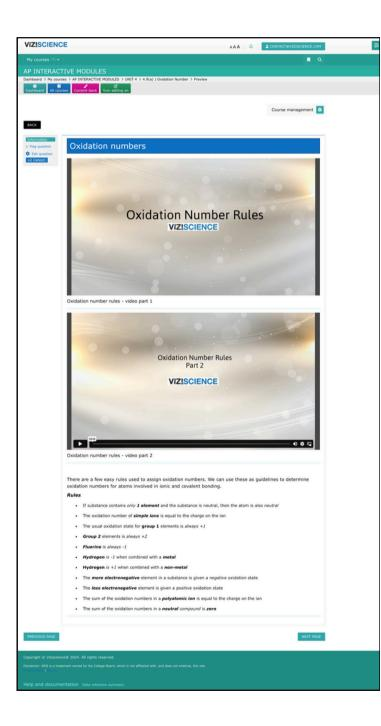
Time and time again, the question comes up about **the difference between oxidation numbers and charges**—this is a common area of confusion for students.

On this page, we take the time to explain this clearly so students can understand the distinction and avoid any lingering doubts.

3 minutes concise concept video



Unit 4: Acitivity 4.9(a) Oxidation Numbers

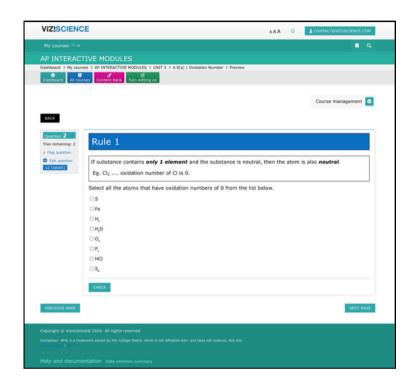


Page 3

Students are introduced to a few general rules as a guide to understanding oxidation numbers.



Acitivity 4.9(a) Oxidation Numbers



Page 4

This page helps students understand **Rule 1**, the most basic rule of oxidation numbers: when a substance is made up of only one element in its neutral state, the oxidation number of each atom is 0.

This foundational concept provides a starting point for mastering oxidation number assignments.



Acitivity 4.9(a) Oxidation Numbers

This page provides examples to guide students in finding oxidation numbers for Page 5 **monoatomic ions.**

	ViZISCIENCE							AAA A	CONTACT@VIZISCIENCE.COM	414 414
	My courses (4) ♥								R Q	
	AP INTERACTIVE MODULES									
		Dashboard > My courses > AP INTERACTIVE MODULES > UNIT 4 > 4.9(a) Oxidation Number > Preview								
2	Dashboard All cour	rses Content bank Turn editin	ng on							
Show sideba									Course management	
	BACK									
	Question 3 Tries remaining: 2	Rule 2								
	 Flag question Edit question 	Simple ions								
	v2 (latest)	The oxidation number of	of simple ion	ns is equa	al to the o	charge on	the ion.			
		Write the oxidation num								
		(Remember to write the	; "+" or "-"	sign first	then the	e magnitu	de)			
		Ion	K+	Na ⁺	CI.	H+	I.	Br'		
		Oxidation number								
		СНЕСК			_					
	PREVIOUS PAGE								NEXT PAGE	
	Copyright © Viziscienc	ce® 2024. All rights reserved.								



Acitivity 4.9(a) Oxidation Numbers

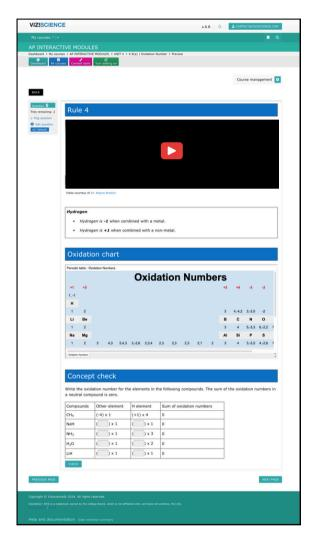
This page provides examples to guide students in finding oxidation numbers for elements in a compound.

	VIZISCIEN	CE			AAA	۹		VIZISCIENCE	LCOM
J	My courses (4) 🗸	• 1							٩
	AP INTERAC								
		urses > AP INTERAC		> UNIT 4 > 4.9(a) Oxidation Number > Pr	tview				
	Deshooare Air co	Content to	Turn earon	, on					
							Course	managemen	t 🔹
	BACK								
		_							_
	Question 4 Tries remaining: 2	Rule 3	3						
	r Flag question	Always							
	v2 (latest)		usual oxidation	state for group 1 elements is always	+1				
		• Grou	p 2 elements i	always +2					
		Fluor	ine is always	-1					
		Oxida	tion nu	mber chart					
		Periodic table	Oxidation Numb						
				Oxidatio	n Numbe	ers			
		+1 +2				+3	- 44	3 -2	
		1,+1							
		H 1 2				3	4,-4,2 3,-	3,5 -2	
		Li Be				в		N 0	
		1 2				3	4 5,-	3,3 6,-2,2	1
		Na Mş				AI	Si I		
		1 2	3 4,	3 5,4,3 3,-2,6 2,3,4 2,3 2,	3 2,3 2,1 2	3	4 3,-	3,5 4,-2,6	1
		Oxidation Number	5						1
		_							
		Conce	ept cheo	:k					
		Write the o	xidation num	ber for the following elements. W	ite the sign first (+ o	or -) the	n the magn	itude.	
		Formula	Element	Oxidation number					
		LiO	Li	+1					
		CaO	Ca						
		MgO	Mg						
		NaCl	Na						
		BeO	Be						
		HF	F						
		CHECK							
								_	
	PREVIOUS PAGE							NEXT	PAGE
	Copyright © Viziscie	ncelli 2024, All dei	ts reserved						_



Page 6

Acitivity 4.9(a) Oxidation Numbers

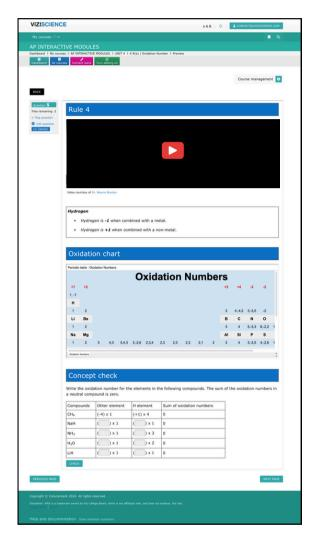


Page 7

This page shows students how to determine **hydrogen's oxidation number**, whether it combines with metals or non-metals,



Acitivity 4.9(a) Oxidation Numbers



Page 8

This page shows students how to determine hydrogen's oxidation number, whether it combines with metals or non-metals,



Unit 4: Acitivity 4.9(a) Oxidation Numbers

(Not shown in this demo) Students will also delve into oxidation rules involving electronegativity, polyatomic ions, and elements with multiple oxidation states, gaining a deeper understanding of how to apply these concepts accurately.

- Electronegativity
- Polyatomic ions
- Multiple oxidation states



End of Demo

This comprehensive exercise is designed to be completed in about 45 minutes at an average pace.

By fully leveraging this unit and carefully working through each step, students can use the answer feedback in the concept check questions to solidify their understanding and eliminate misconceptions. For additional practice, students can access our dedicated quizzes section, offering ample opportunities to refine their skills with immediate feedback.

Subscribe today

<u>Christmas Special Offer:</u> Subscribe (December, January, February) Get March, April completely free!



